Queensland Fire and Emergency Services Volunteer Satisfaction Survey 2016

Rural Fire Service South Eastern Report

Prepared for: Queensland Fire and Emergency Services

Client Contacts: Helen Crook, Joanne Robinson, Jason Brown

TNS Consultants: Richard Bishop, Caitlin Manche

July - September 2016

Job No: 263104138

TNS









Contents

1	
Background, Objectives and Methodology	3
2	
Detailed Findings	8
3	
Respondent Profile	43











1
Background, Objectives and Methodology







Background and Objectives

- Volunteers are critical to the successful delivery of frontline services and are essential in building community capacity and enhancing community resilience. Queensland Fire and Emergency Services (QFES) has approximately 42,000 dedicated volunteers across the state in the State Emergency Service (SES), Rural Fire Service (RFS), Research and Scientific Branch network, and Technical Rescue Unit.
- The volunteer base is largely made up of the RFS and SES with approximately 36,000 and 6,200 volunteers respectively.
- Across both of these services, the contribution of volunteers is vital in ensuring positive community outcomes, and as such it is imperative that the views and opinions of the volunteer base is heard. Only in this way can QFES understand the satisfaction of its volunteers, how it is performing in supporting them in their volunteer role and what can be done to improve their volunteer experience.
- In 2016 TNS has been commissioned to follow up and build on the 2014 survey it conducted to ascertain current levels of satisfaction and opinion on the support provided and organisational practices and processes.
- The findings of the 2016 volunteer survey are contained within this report.

The overall aim of the research is to:

Provide Queensland Fire and Emergency Services with robust measures of volunteer satisfaction with the services provided in order to provide direction and understanding as to what, if any, issues exist and how volunteers can be better supported in the future.











Methodology

Who did we survey?

■ Volunteers in Rural Fire Service (South Eastern)

How many responses did we receive

■ n=770 (maximum margin of error at 95% confidence interval is +3.5%)

When did we interview?

■ 11 July – 23 August 2016

Sampling strategy

Contacts from the QFES Volunteer database were emailed with an invitation to complete the survey. The survey was also distributed via hard-copy on request and at SES training nights, and a link to the survey was also placed on the QFES website.

Interview methodology

Online, self-completed interview. Average questionnaire length 10 minutes.

Weighting

No weighting was applied











Questionnaire Flow

■ The questionnaire covered the following content:

1 Screener questions

7 Inclusion

2 General satisfaction

8 Information and Communication

3 Perceptions of RFS

9 Recognition

4 Recruitment

Training and development

5 Leadership

11 Intention to continue volunteering

6 Workplace conduct policies and procedures

12 Demographics











Reporting Notes

- While the online survey required a forced response for each question, some respondents who completed a hard copy of the survey skipped certain questions. As such, sample sizes may vary slightly throughout the report.
- Where a total satisfied score is reported, this is calculated as the sum of satisfied + very satisfied.
- Where a total dissatisfied score is reported this is calculated as the sum of dissatisfied + very dissatisfied.
- These aggregated scores may not always add exactly to the individual percentage scores reported due to rounding.
- For single response questions, the sum of responses may not always add exactly to 100% due to rounding.
- Where questions have more than one response allowed, the sum of responses may add to more than 100%.









2 Detailed Findings







2.1 General Satisfaction







General satisfaction with volunteering (%)



B1. How satisfied are you in general with the experience of volunteering with the Rural Fire Service? BASE: RFS respondents - South Eastern (n=770)



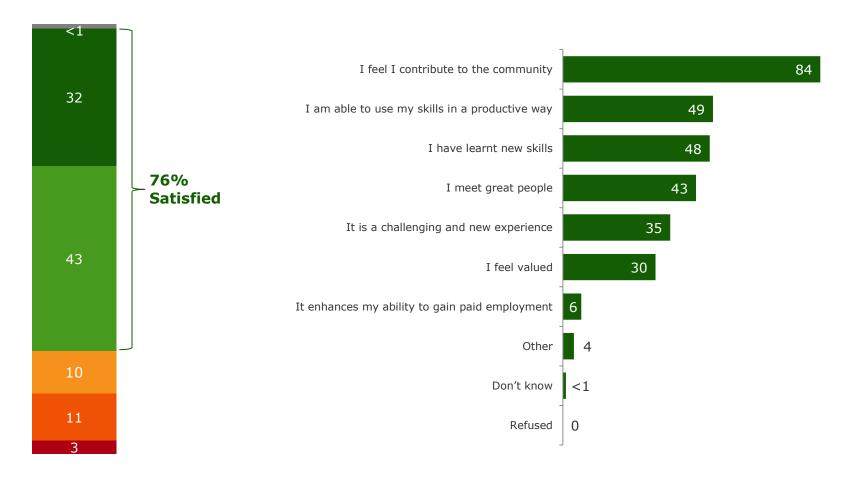








Reasons for satisfaction with volunteering experience (%)



B1. How satisfied are you in general with the experience of volunteering with the Rural Fire Service? BASE: RFS respondents - South Eastern (n=770)

B2. Why are you <insert satisfied or very satisfied as appropriate>?

BASE: Those satisfied with volunteering experience (n=582)



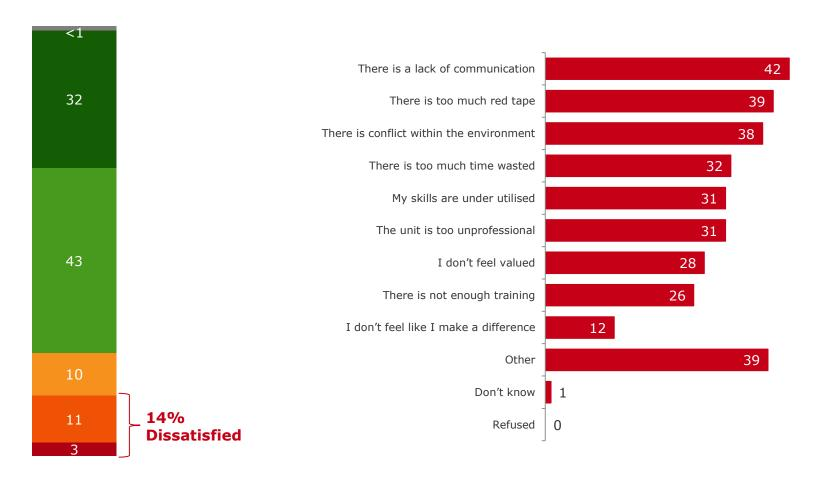








Reasons for dissatisfaction with volunteering experience (%)



B1. How satisfied are you in general with the experience of volunteering with the Rural Fire Service? BASE: RFS respondents - South Eastern (n=770) B3. Why are you <insert dissatisfied or very dissatisfied as appropriate>?

BASE: Those dissatisfied with volunteering experience (n=109)











2.2 Perceptions of RFS

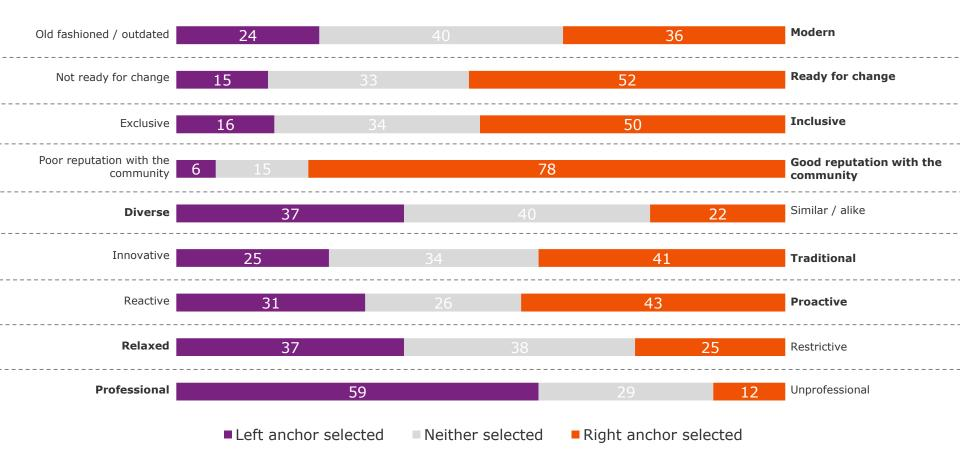








Perceptions of RFS (%)



G1. You will now be shown pairs of words / phrases that people have used to describe the Rural Fire Service. For each pair, please select which word or phrase you feel best describes the Rural Fire Service. You may also select 'neither' if you feel neither word is an appropriate description.

BASE: RFS respondents - South Eastern (n=770 for each)

NOTE: Bold text represents the word/phrase more often selected











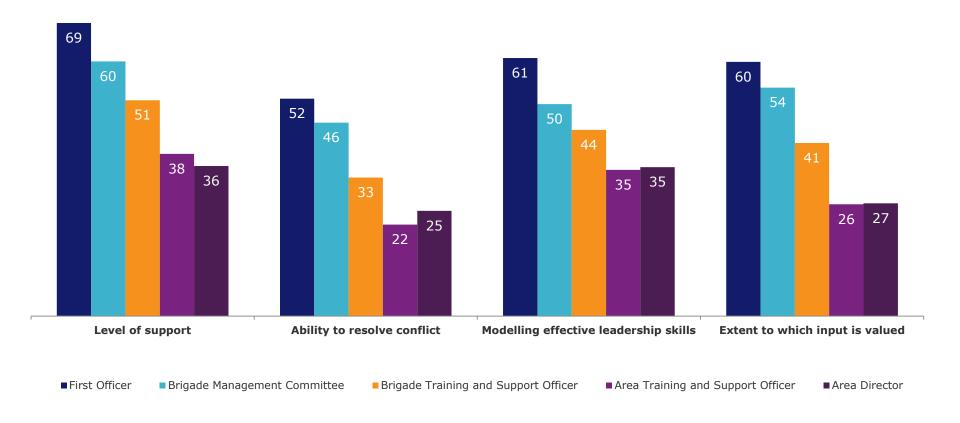
2.3 Leadership







Perceptions of leadership in RFS – Top 2 (rated "Quite a lot" or "A great deal")



- D1. To what extent do you feel supported in your volunteer role in the Rural Fire Service by each of the following? BASE: RFS respondents South Eastern (n=770 for each)
- D2. And to what extent do you feel the following resolve conflict? BASE: RFS respondents South Eastern (n=770 for each)
- D3. And to what extent do you feel the following model effective leadership skills? BASE: RFS respondents South Eastern (n=770 for each)
- D4. And to what extent do you feel the following value your input? BASE: RFS respondents South Eastern (n=770 for each)



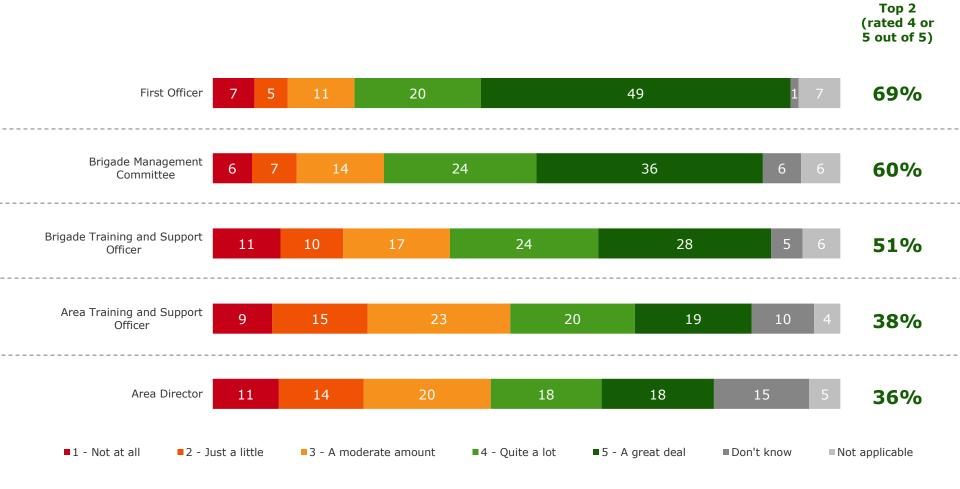








Perceived level of support in volunteer role by... (%)



D1. To what extent do you feel supported in your volunteer role in the Rural Fire Service by each of the following? BASE: RFS respondents - South Eastern (n=770 for each)





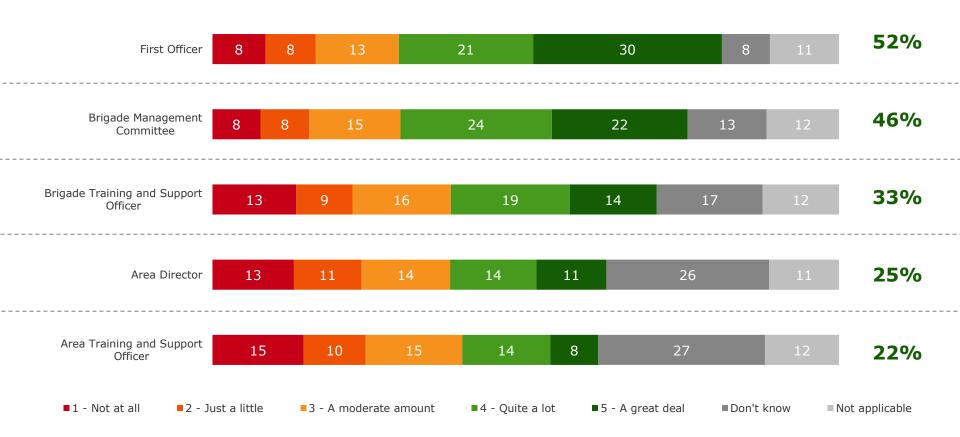






Perceived ability to resolve conflict by... (%)





D2. And to what extent do you feel the following resolve conflict? BASE: RFS respondents - South Eastern (n=770 for each)





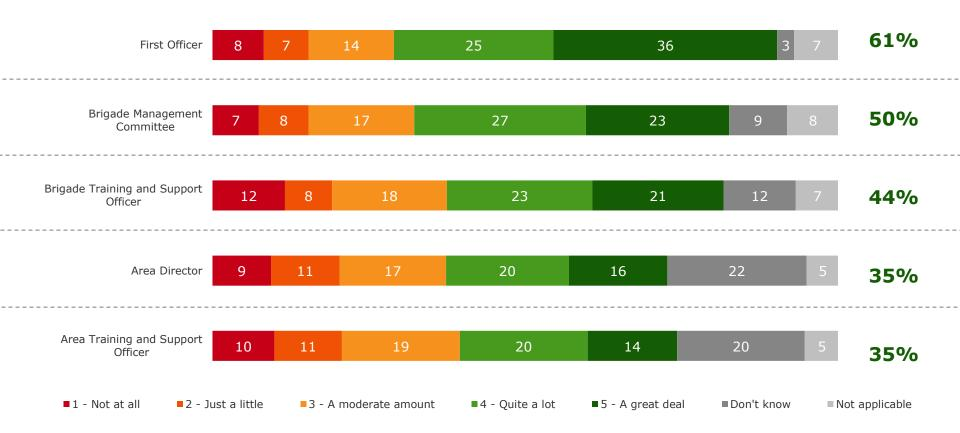






Modelling of effective leadership skills by... (%)

Top 2 (rated 4 or 5 out of 5)



D3. And to what extent do you feel the following model effective leadership skills? BASE: RFS respondents - South Eastern (n=770 for each)



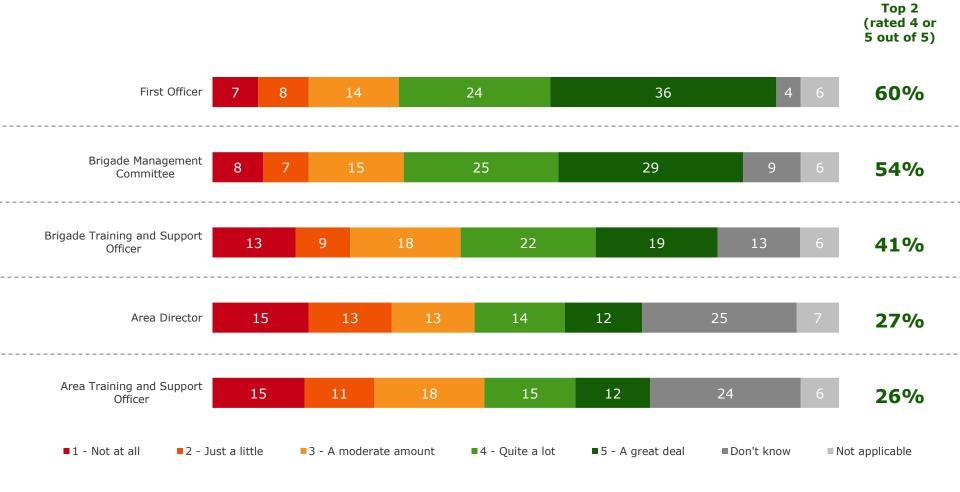








Extent to which input is valued by... (%)



D4. And to what extent do you feel the following value your input? BASE: RFS respondents - South Eastern (n=770 for each)



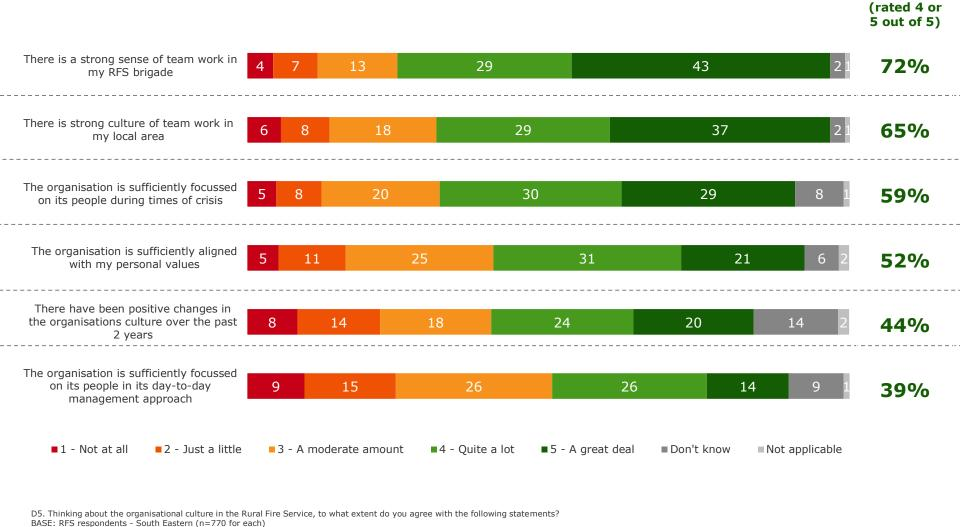








Perceptions of organisational culture (%)













Top 2

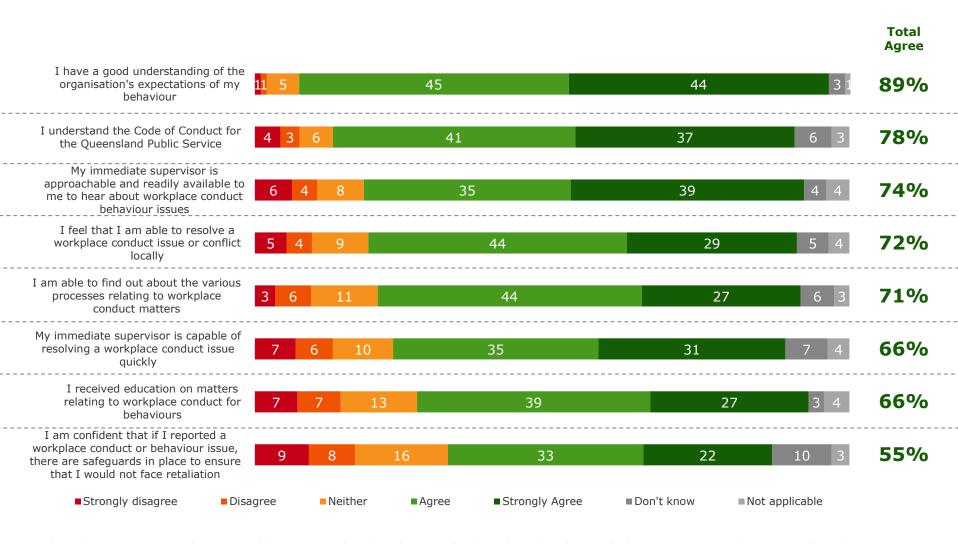
2.4 Workplace Conduct Policies and Procedures







Perceptions and understanding of workplace conduct policies and procedures (%)



F1. Please indicate your agreement or disagreement with these statements about the Rural Fire Service's policies and procedures. Please note for these questions your immediate supervisor refers to the next person in line through the chain of command.

BASE: RFS respondents - South Eastern (n=770 for each)



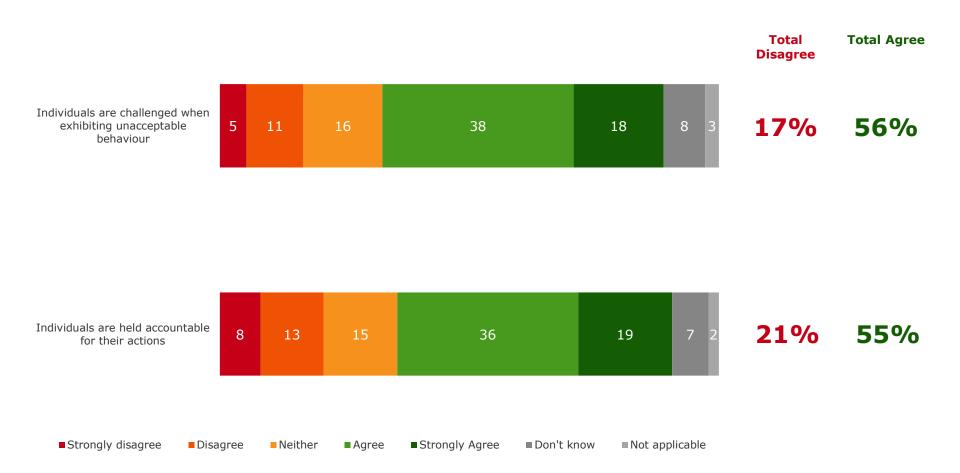








Perceptions of ... (%)



F2. And to what extent do you agree with the following statements? BASE: RFS respondents - South Eastern (n=770 for each)





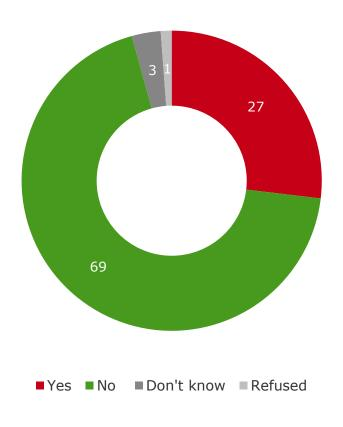


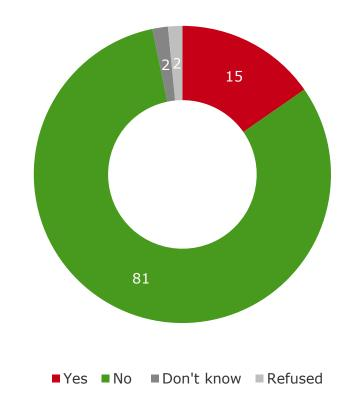




Witnessed bullying in volunteer environment (%)

Been subject to bullying in volunteer environment (%)





F3. During the last 2 years have you witnessed any such bullying in your Rural Fire Service volunteer environment? BASE: RFS respondents - South Eastern (n=770)

F4. And during the last 2 years have you been subject to any such bullying in your Rural Fire Service volunteer environment? BASE: RFS respondents - South Eastern (n=770)











2.5 Inclusion

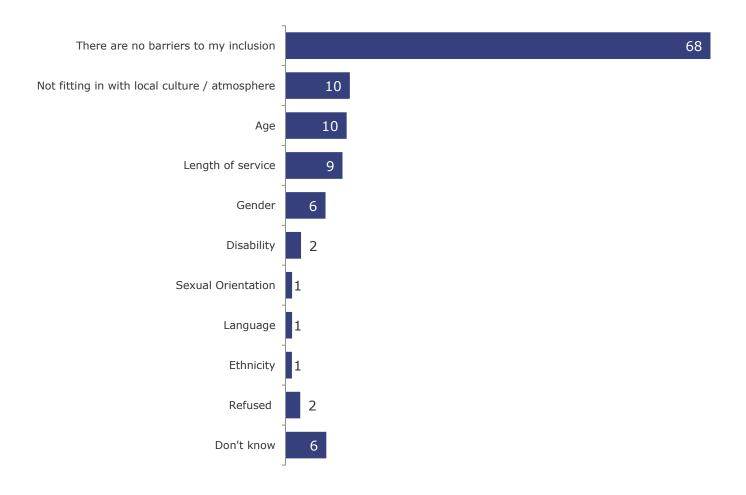








Barriers to inclusion (%)



E1. Thinking about possible barriers to inclusion within the Rural Fire Service, which, if any, of the following have been barriers to your inclusion? BASE: RFS respondents - South Eastern (n=770)











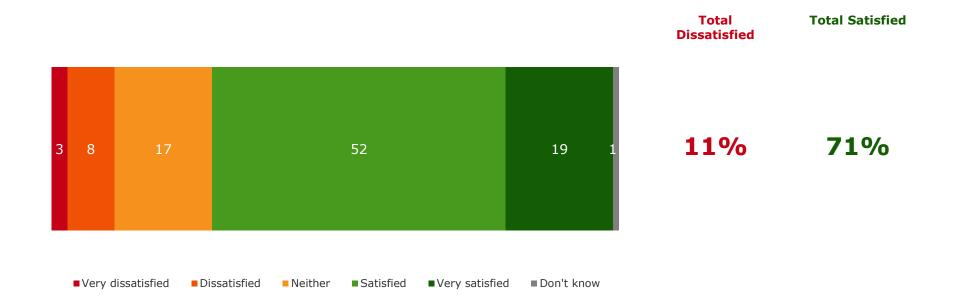
2.6 Information and Communication







Satisfaction with general information received (%)



H1. How satisfied are you with the general information received from the Rural Fire Service during the year? Note: This does not refer to in field communications or calls for service. BASE: RFS respondents - South Eastern (n=770)



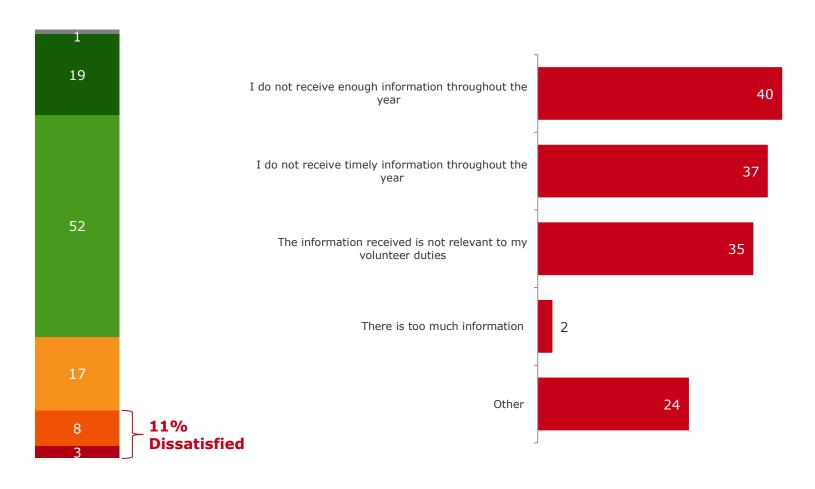








Reasons for dissatisfaction with general information received (%)



H1. How satisfied are you with the general information received from the Rural Fire Service during the year? Note: This does not refer to in field communications or calls for service. BASE: RFS respondents - South Eastern (n=770)

H2. What is the main reason for your dissatisfaction with general information received from the Rural Fire Service during the year? BASE: Those dissatisfied with general information received (n=86)



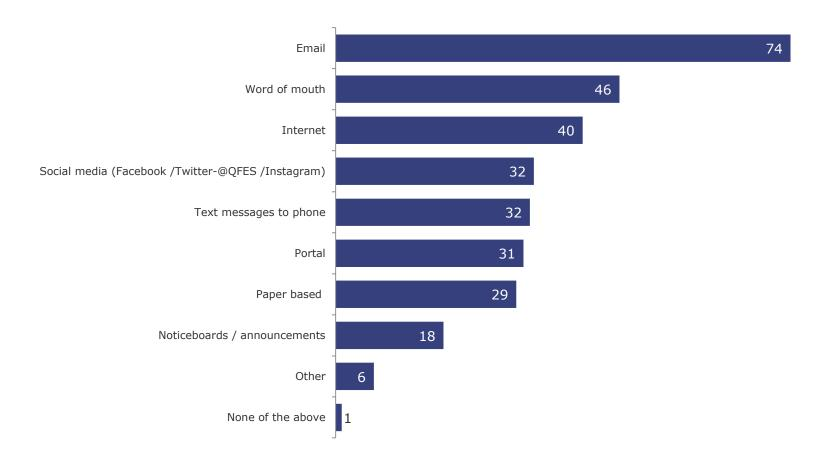








Current information access methods (%)



H3. What current methods do you use to access and keep up to date with information relating to the Rural Fire Service? BASE: RFS respondents - South Eastern (n=770)



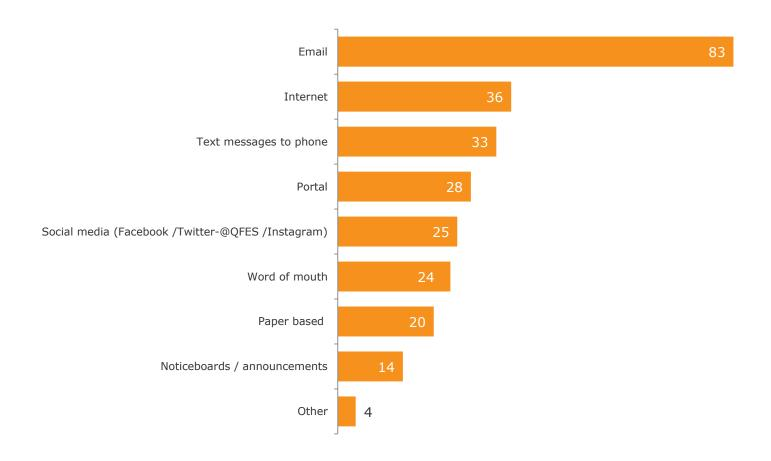








Preferred information access method (%)



H4. And what is your preferred methods to access and keep up to date with information relating to the Rural Fire Service? BASE: RFS respondents - South Eastern (n=770)



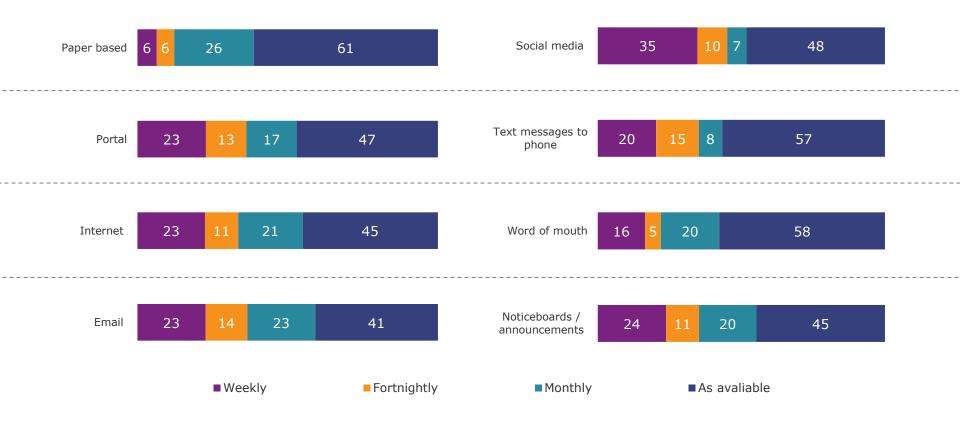








Desired frequency of service updates via each method (%)



H5. And how frequently would you like to receive updates / information via your preferred method of communication(s)?

BASE: Those who preferred each method (Paper based n=155; Portal n=215; Internet n=280; Email n=639; Social media n=193; Text messages to phone n=256; Word of mouth n=182; Noticeboards/announcements n=105)











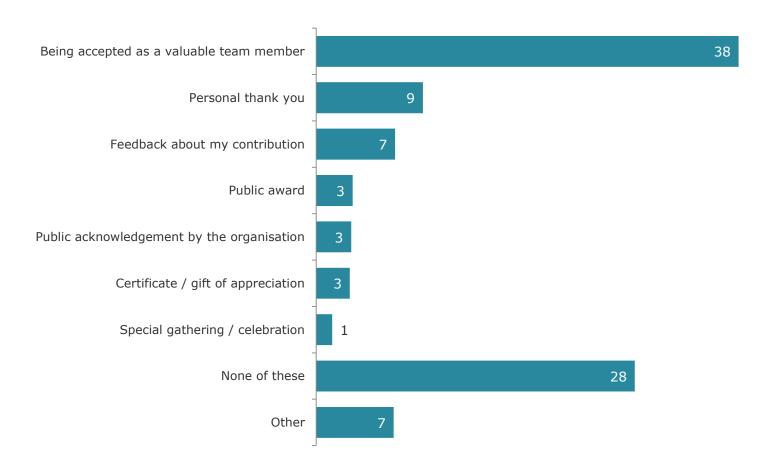
2.7 Recognition







Importance of recognition (%)



I1. Which of the following forms of recognition is most important to you? BASE: RFS respondents - South Eastern (n=770)











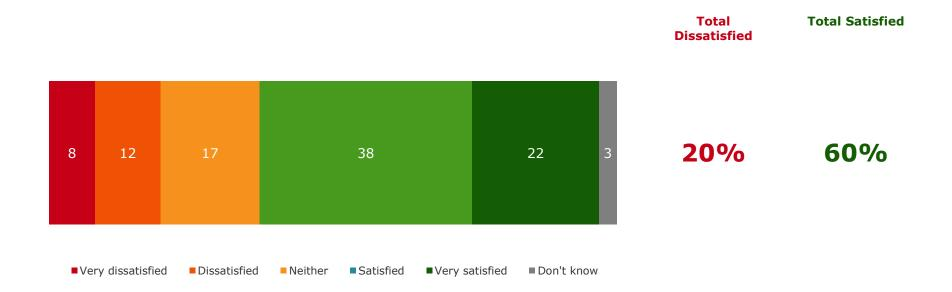
2.8 Training and Development







Satisfaction with training over the past two years (%)



J1. How satisfied were you with the training provided for your volunteer work with the Rural Fire Service over the past two years? BASE: RFS respondents- South Eastern (n=770)



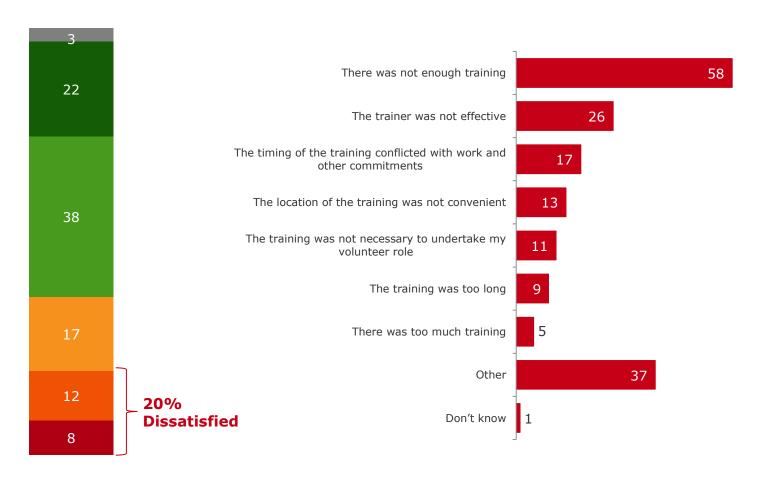








Reasons for dissatisfaction with training (%)



J1. How satisfied were you with the training provided for your volunteer work with the Rural Fire Service over the past two years? BASE: RFS respondents- South Eastern (n=770)

J2. What are the main reason/s for you dissatisfaction with your training?

BASE: Those dissatisfied with training (n=151)











2.9

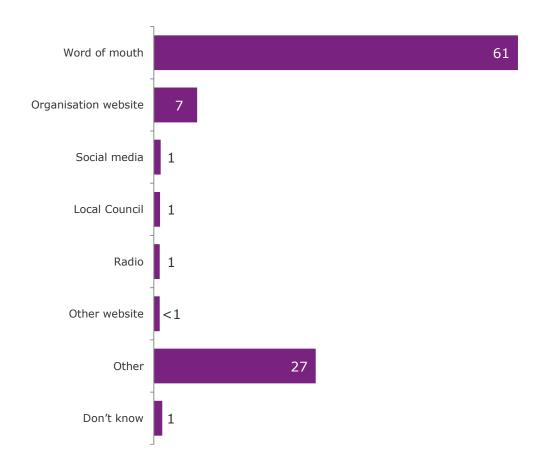
Recruitment and Intention to Continue Volunteering







First learnt about volunteering opportunities (%)



C1. How did you first learn about volunteer opportunities with the Rural Fire Service? BASE: RFS respondents - South Eastern (n=770)



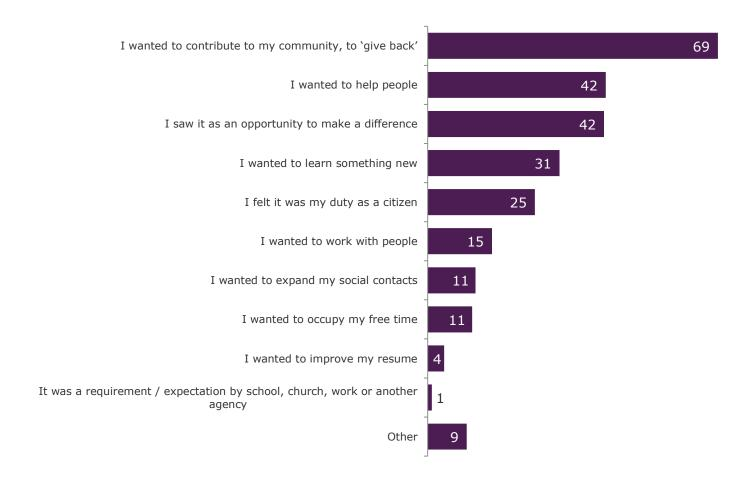








Factors for motivation to volunteer (%)



C2. What factors motivated you to volunteer with the Rural Fire Service? BASE: RFS respondents -South Eastern (n=770)





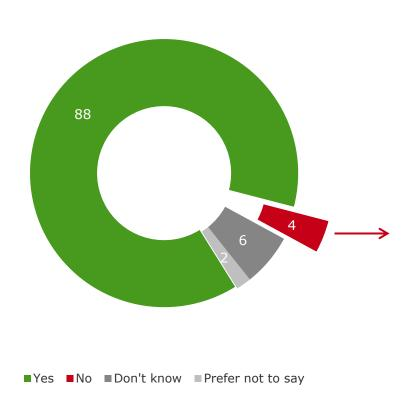


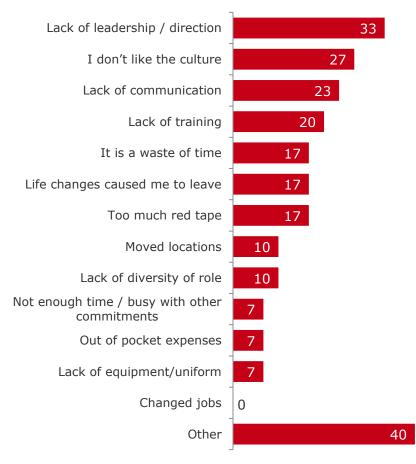




Intention to continue volunteering (%)

Reasons for not intending to continue volunteering (%)





K1. Do you intend to continue volunteering with the Rural Fire Service? BASE: RFS respondents - South Eastern (n=770) K2. What is the main reason/s why you do not intend to continue volunteering? BASE: Those who do not intend on continuing volunteering (n=30)











Respondent profile

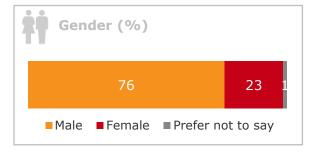


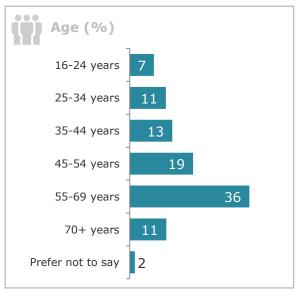


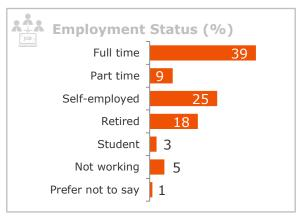


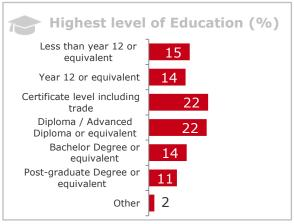



Respondent Profile (1)











Demo7. What is your gender? BASE: RFS respondents - South Eastern (n=770)

Demo5. What is your age? BASE: RFS respondents - South Eastern (n=770)

Demo1. What is your current employment status? BASE: RFS respondents - South Eastern (n=770)

Demo2. What is the highest level of education that you have completed? BASE: RFS respondents - South Eastern (n=768)

Demo8. Do you identify as any of the following? BASE: RFS respondents - South Eastern (n=770)



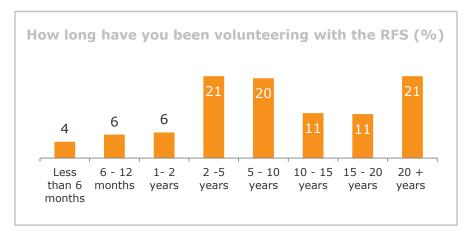








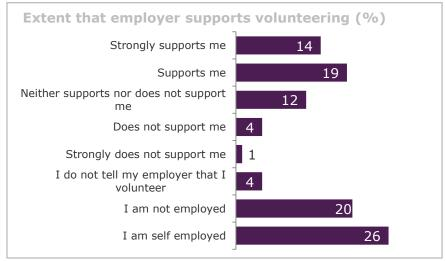
Respondent Profile (2)





Demo3. How long have you been volunteering with the RFS? BASE: RFS respondents - South Eastern (n=770) A3. And which position do you currently hold? BASE: RFS respondents - South Eastern (n=770) A4. On average, across the last 2 years, approximately how many hours per months did you spend volunteering for the RFS? BASE: RFS respondents - South Eastern (n=770) A5. To what extent does your employer support you volunteering? BASE: RFS respondents - South Eastern (n=770)















Thank you

Richard Bishop

richard.bishop@tnsglobal.com

Caitlin Manche caitlin.manche@tnsglobal.com













MSR20016